CONTRACT AUDIT

OKLAHOMA HORSE RACING COMMISSION AUDIT REPORT OF GAMING OPERATIONS WILL ROGERS DOWNS AND REMINGTON PARK

May 2014





OKLAHOMA HORSE RACING COMMISSION AUDIT REPORT OF GAMING OPERATIONS WILL ROGERS DOWNS AND REMINGTON PARK MAY 2014

This publication, issued by the Oklahoma State Auditor and Inspector's Office as authorized by 74 O.S. § 212, has not been printed, but is available on the agency's website (www.sai.ok.gov) and in the Oklahoma Department of Libraries Publications Clearinghouse Digital Collection, pursuant to 74 O.S. § 3105.B.

Oklahoma State Auditor & Inspector

2300 N. Lincoln Blvd. • State Capitol, Room 100 • Oklahoma City, OK 73105 • Phone: 405.521.3495 • Fax: 405.521.3426

June 16, 2014

TO THE MEMBERS OF THE OKLAHOMA HORSE RACING COMMISSION

Transmitted herewith is the Audit Report of Gaming Operations for Will Rogers Downs and Remington Park for the month of May 2014. The report is the result of our monitoring and data accumulation in accordance with the State Auditor and Inspector's contract with the Oklahoma Horse Racing Commission (OHRC) and Title 3A of the Oklahoma Statutes for Gaming.

The goal of the State Auditor and Inspector is to promote accountability and fiscal integrity in state and local government. Maintaining our independence as we provide this service to the taxpayers of Oklahoma is of utmost importance.

We wish to take this opportunity to express our appreciation for the assistance and cooperation extended to our Office during our engagement.

Sincerely,

GARY A. JONES, CPA, CFE

Sony aft

OKLAHOMA STATE AUDITOR & INSPECTOR

TABLE OF CONTENTS

	PAGE
STATE AUDITOR AND INSPECTOR LETTER	4
TOTAL GAMING REVENUE	5
COMPARISON OF PRIOR MONTH AND PRIOR YEAR MONTH	6
YEAR TO DATE GAMING TOTALS	7
WILL ROGERS DOWNS REVENUE	8
REMINGTON PARK REVENUE	9
PRIOR TWELVE MONTH GRAPH	10

2300 N. Lincoln Blvd. • State Capitol, Room 100 • Oklahoma City, OK 73105 • Phone: 405.521.3495 • Fax: 405.521.3426

TO THE MEMBERS OF THE OKLAHOMA HORSE RACING COMMISSION

We performed an audit in accordance with the OHRC Gaming Contract and Title 3A of the Oklahoma Statutes for Gaming. The information presented in this report is derived from gaming data obtained from the gaming vendors and licensees located at Will Rogers Downs and Remington Park for the month of May 2014.

Because our procedures do not constitute an audit conducted in accordance with generally accepted auditing standards, we do not express such an opinion on the information. This report relates only to this information and does not extend to any financial statements of the racetracks or racinos.

In planning and performing these procedures, we considered the internal control structure of the gaming departments; however, our procedures were substantially less in scope than the procedures we would have applied if we had been engaged to express an opinion on the internal controls. Accordingly, we do not express an opinion on their internal control structure.

Sincerely,

GARY A. JONES, CPA, CFE

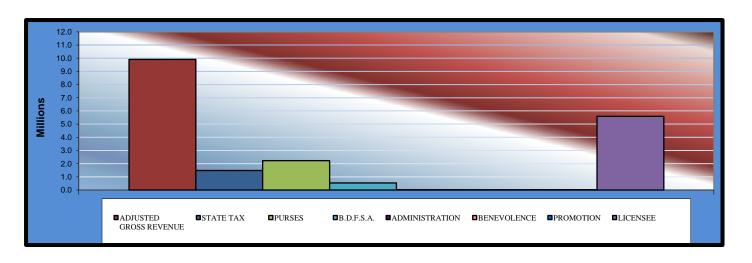
OKLAHOMA STATE AUDITOR & INSPECTOR

June 16, 2014

Sony afto

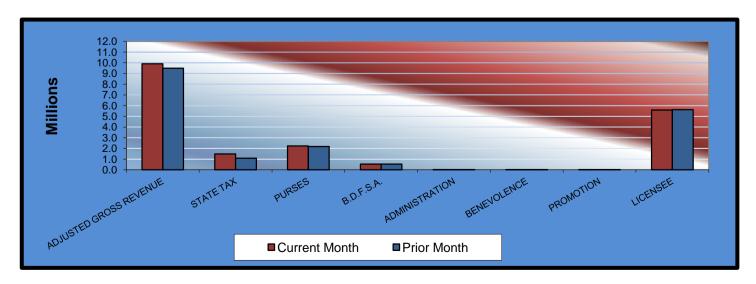
Gaming at Oklahoma Horse Racing Tracks Will Rogers Downs and Remington Park Total Gaming Revenue May 2014

Gaming Days This Month	TOTAL 62	WILL ROGERS DOWNS 31	REMINGTON PARK 31
Adjusted Gross Revenue	\$9,910,262.74	\$1,446,681.11	\$8,463,581.63
State Tax			
Higher Education Trust Fund Education Reform	177,619.14 1,302,540.39	17,360.17 127,307.94	160,258.97 1,175,232.45
Purse Fund			
<u>Purses</u>			
Thoroughbred	1,115,660.69	157,326.57	958,334.12
Quarterhorse	984,277.82	144,035.19	840,242.63
Paint & Appaloosa	125,439.47	16,003.90	109,435.57
Breeding Development Fund			
Special Account			
Thoroughbred	266,299.72	18,987.69	247,312.03
Quarterhorse	259,486.56	14,647.65	244,838.91
Paint & Appaloosa	12,756.56	1,627.52	11,129.04
Administration Thereughbrod	14 172 05	1 000 25	12 265 60
Thoroughbred Quarterhorse	14,173.95 12,756.56	1,808.35 1,627.52	12,365.60 11,129.04
Paint & Appaloosa	1,417.40	180.84	1,236.56
Benevolence	1,417.40	100.04	1,230.30
Thoroughbred	7,086.98	904.18	6,182.80
Quarterhorse	6,378.26	813.74	5,564.52
Paint & Appaloosa	708.70	90.42	618.28
Promotions Promotions		•••	0.0.20
Thoroughbred	14,173.95	1,808.35	12,365.60
Quarterhorse	12,756.56	1,627.52	11,129.04
Paint & Appaloosa	1,417.40	180.84	1,236.56
Licensee	\$5,595,312.63	\$940,342.72	\$4,654,969.91



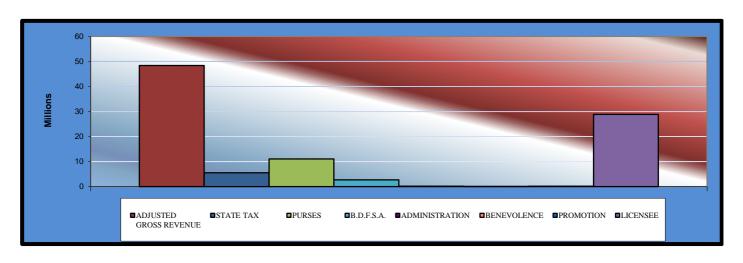
Gaming at Oklahoma Horse Racing Tracks Will Rogers and Remington Park Comparison of Prior Month and Prior Year Month May 2014

	<u>TOTAL</u>	PRIOR MONTH	% <u>CHANGE</u>	PRIOR <u>YEAR</u>	% <u>CHANGE</u>
Gaming Days	62	60	3.33%	62	0.00%
Adjusted Gross Revenue	\$9,910,262.74	\$9,498,122.90	4.34%	\$9,914,206.89	-0.04%
State Tax					
Higher Education Trust Fund	177,619.14	131,110.49	35.47%	170,462.71	4.20%
Education Reform	1,302,540.39	961,476.90	35.47%	1,250,059.88	4.20%
Purse Fund					
<u>Purses</u>					
Thoroughbred	1,115,660.69	1,094,172.36	1.96%	1,156,488.48	-3.53%
Quarterhorse	984,277.82	964,951.08	2.00%	999,845.77	-1.56%
Paint & Appaloosa	125,439.47	123,142.18	1.87%	126,945.70	-1.19%
Breeding Development Fund					
Special Account					
Thoroughbred	266,299.72	262,478.72	1.46%	242,065.76	10.01%
Quarterhorse	259,486.56	256,034.89	1.35%	258,853.05	0.24%
Paint & Appaloosa	12,756.56	12,522.93	1.87%	12,909.73	-1.19%
<u>Administration</u>					
Thoroughbred	14,173.95	13,914.37	1.87%	14,344.15	-1.19%
Quarterhorse	12,756.56	12,522.93	1.87%	12,909.73	-1.19%
Paint & Appaloosa	1,417.40	1,391.44	1.87%	1,434.41	-1.19%
<u>Benevolence</u>					
Thoroughbred	7,086.98	6,957.19	1.87%	7,172.08	-1.19%
Quarterhorse	6,378.26	6,261.46	1.87%	6,454.86	-1.19%
Paint & Appaloosa	708.70	695.71	1.87%	717.21	-1.19%
<u>Promotions</u>					
Thoroughbred	14,173.95	13,914.37	1.87%	14,344.15	-1.19%
Quarterhorse	12,756.56	12,522.93	1.87%	12,909.73	-1.19%
Paint & Appaloosa	1,417.40	1,391.44	1.87%	1,434.41	-1.19%
Licensee	\$5,595,312.63	\$5,622,661.51	-0.49%	\$5,624,855.08	-0.53%



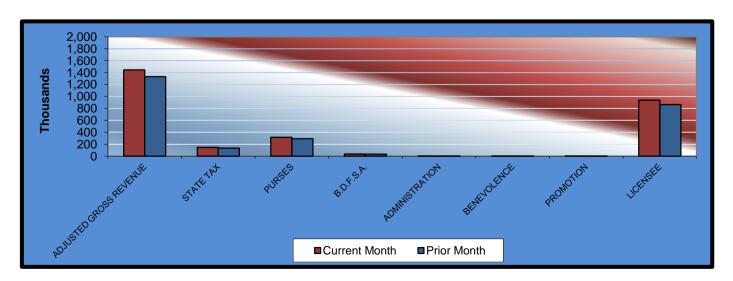
Gaming at Oklahoma Horse Racing Tracks Will Rogers Downs and Remington Park Year to Date Gaming Totals May 2014

Gaming Days This Year	<u>TOTAL</u> 302	WILL ROGERS DOWNS 151	REMINGTON PARK 151
Adjusted Gross Revenue	\$48,373,993.84	<u>\$7,054,910.34</u>	<u>\$41,319,083.50</u>
State Tax			
Higher Education Trust Fund Education Reform	656,316.93 4,812,990.81	84,658.93 620,832.11	571,658.00 4,192,158.70
Purse Fund			
Purses			
Thoroughbred	5,545,007.71	767,221.50	4,777,786.21
Quarterhorse	4,891,444.16	702,404.50	4,189,039.66
Paint & Appaloosa	623,637.30	78,044.95	545,592.35
Breeding Development Fund			
Special Account			
Thoroughbred	1,325,572.79	92,595.70	1,232,977.09
Quarterhorse	1,292,078.28	71,430.97	1,220,647.31
Paint & Appaloosa	63,420.74	7,936.77	55,483.97
Administration	70 407 40	0.040.04	04.040.05
Thoroughbred	70,467.49	8,818.64	61,648.85
Quarterhorse	63,420.74	7,936.77	55,483.97
Paint & Appaloosa	7,046.74	881.86	6,164.88
Benevolence Thoroughbred	35,233.79	4,409.36	30,824.43
Quarterhorse	31,710.36	4,409.36 3,968.36	27,742.00
Paint & Appaloosa	3,523.37	440.93	3,082.44
Promotions	3,323.37	440.93	5,002.44
Thoroughbred	70,467.49	8,818.64	61,648.85
Quarterhorse	63,420.74	7,936.77	55,483.97
Paint & Appaloosa	7,046.74	881.86	6,164.88
Licensee	\$28,811,187.66	\$4,585,691.72	\$24,225,495.94



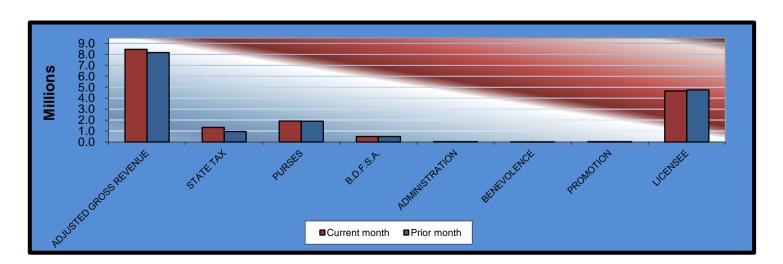
Gaming at Oklahoma Horse Racing Tracks Will Rogers Downs and Remington Park Will Rogers Downs Revenue May 2014

Will Rogers Downs	CURRENT MONTH	PRIOR MONTH	% CHANGE	May 2013	% CHANGE
Gaming Days	31	30	3.33%	31	0.00%
Adjusted Gross Revenue	\$1,446,681.11	\$1,331,257.18	8.67%	\$1,720,412.88	-15.91%
State Tax					
Higher Education Trust Fund	17,360.17	15,975.09	8.67%	20,644.95	-15.91%
Education Reform	127,307.94	117,150.63	8.67%	151,396.33	-15.91%
Purse Fund					
<u>Purses</u>					
Thoroughbred	157,326.57	144,774.22	8.67%	187,094.90	-15.91%
Quarterhorse	144,035.19	132,543.29	8.67%	171,288.61	-15.91%
Paint & Appaloosa	16,003.90	14,727.04	8.67%	19,032.07	-15.91%
Breeding Development Fund					
Special Account					
Thoroughbred	18,987.69	17,472.75	8.67%	22,580.42	-15.91%
Quarterhorse	14,647.65	13,478.98	8.67%	17,419.18	-15.91%
Paint & Appaloosa	1,627.52	1,497.66	8.67%	1,935.46	-15.91%
<u>Administration</u>					
Thoroughbred	1,808.35	1,664.07	8.67%	2,150.52	-15.91%
Quarterhorse	1,627.52	1,497.66	8.67%	1,935.46	-15.91%
Paint & Appaloosa	180.84	166.41	8.67%	215.05	-15.91%
<u>Benevolence</u>					
Thoroughbred	904.18	832.04	8.67%	1,075.27	-15.91%
Quarterhorse	813.74	748.83	8.67%	967.73	-15.91%
Paint & Appaloosa	90.42	83.20	8.68%	107.53	-15.91%
<u>Promotions</u>					
Thoroughbred	1,808.35	1,664.07	8.67%	2,150.52	-15.91%
Quarterhorse	1,627.52	1,497.66	8.67%	1,935.46	-15.91%
Paint & Appaloosa	180.84	166.41	8.67%	215.05	-15.91%
Licensee	\$940,342.72	\$865,317.17	8.67%	\$1,118,268.37	-15.91%

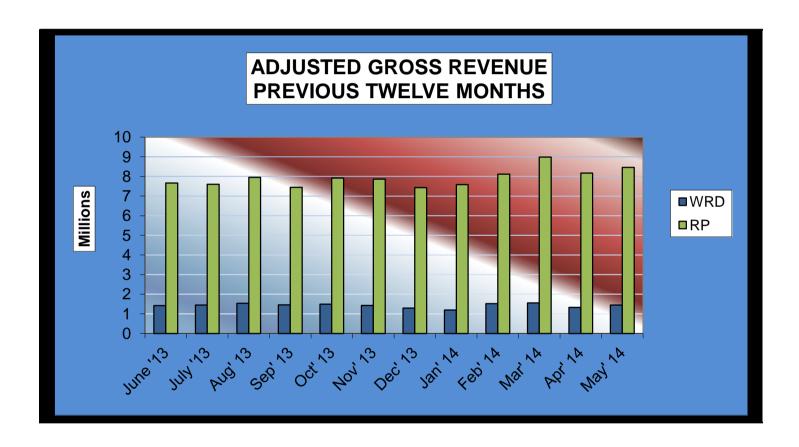


Gaming at Oklahoma Horse Racing Tracks Will Rogers Downs and Remington Park Remington Park Revenue May 2014

Remington Park	CURRENT	PRIOR	%	May	%
Gaming Days	MONTH 31	MONTH 30	<u>CHANGE</u> 3.33%	2013 31	CHANGE 0.00%
Adjusted Gross Revenue	8,463,581.63	\$8,166,865.72	3.63%	\$8,193,794.01	3.29%
,	3, 133,331133	ψο, ιου,σοσιι =	0.0076	φο, ιου, ιο ιιο ι	3.2378
State Tax					
Higher Education Trust Fund	160,258.97	115,135.40	39.19%	149,817.76	6.97%
Education Reform	1,175,232.45	844,326.27	39.19%	1,098,663.55	6.97%
Purse Fund					
<u>Purses</u>					
Thoroughbred	958,334.12	949,398.14	0.94%	969,393.58	-1.14%
Quarterhorse	840,242.63	832,407.79	0.94%	828,557.16	1.41%
Paint & Appaloosa	109,435.57	108,415.14	0.94%	107,913.63	1.41%
Breeding Development Fund					
Special Account					
Thoroughbred	247,312.03	245,005.97	0.94%	219,485.34	12.68%
Quarterhorse	244,838.91	242,555.91	0.94%	241,433.87	1.41%
Paint & Appaloosa	11,129.04	11,025.27	0.94%	10,974.27	1.41%
<u>Administration</u>					
Thoroughbred	12,365.60	12,250.30	0.94%	12,193.63	1.41%
Quarterhorse	11,129.04	11,025.27	0.94%	10,974.27	1.41%
Paint & Appaloosa	1,236.56	1,225.03	0.94%	1,219.36	1.41%
<u>Benevolence</u>					
Thoroughbred	6,182.80	6,125.15	0.94%	6,096.81	1.41%
Quarterhorse	5,564.52	5,512.63	0.94%	5,487.13	1.41%
Paint & Appaloosa	618.28	612.51	0.94%	609.68	1.41%
<u>Promotions</u>					
Thoroughbred	12,365.60	12,250.30	0.94%	12,193.63	1.41%
Quarterhorse	11,129.04	11,025.27	0.94%	10,974.27	1.41%
Paint & Appaloosa	1,236.56	1,225.03	0.94%	1,219.36	1.41%
Licensee	\$4,654,969.91	\$4,757,344.34	-2.15%	\$4,506,586.71	3.29%



Gaming at Oklahoma Horse Racing Tracks Will Rogers and Remington Park Prior Twelve Month Graph May 2014





OFFICE OF THE STATE AUDITOR & INSPECTOR 2300 N. LINCOLN BOULEVARD, ROOM 100 OKLAHOMA CITY, OK 73105-4896

WWW.SAI.OK.GOV